Big Data



My Point

- Not social impact
- Not wonderful gadgets or services
- But an illustration of computational thinking
 - Invisible ideas enable science, technology, and communication
 - Clever, ingenious, and surprising solutions to specific problems pertaining to information

My Case Study: Spam (Counting)





- Spam: unsolicited commercial email (UCE)
- We will call the other email "ham" the good stuff!

The Enron Corpus

The Enron Corpus is a large database of over 600,000 emails generated by 158 employees of the Enron Corporation and acquired by the Federal Energy Regulatory Commission during its investigation after the company's collapse. A copy of the database was subsequently purchased for \$10,000 by Andrew McCallum, a computer scientist at the University of Massachusetts Amherst. He released this copy to researchers, providing a trove of data that has been used for studies on social networking and computer analysis of language. The corpus is "unique" in that it is one of the only publicly available mass collections of "real" emails easily available for study, as such collections are typically bound by numerous privacy and legal restrictions which render them prohibitively difficult to access.

- How can we detect spam?
- One approach is to look for certain words in the email that might be indicators of spam
- If we know which words appear frequently in spam, then we tend to believe that an email with that word is spam

Bayes' Theorem



$P(A | B) = \frac{P(B | A)P(A)}{P(B)}$

• The probability that the e-mail is spam given that it contains the word "word" is

- P(spam | "word") = P("word" | spam) P(spam) / P("word")
- Where P("word")=P("word"|spam) P(spam) + P("word"|ham) P(ham)

We have boiled it down to a counting exercise:

- P (spam) counts spam emails versus all emails,
- P("word" | spam) counts the prevalence of those spam emails that contain "word," and
- P("word" | ham) counts the prevalence of the ham emails that contain "word."

```
2
                         ryan@ryan-linux: ~/Desktop/data science
                                                                                 ↑ _ D X
      <u>E</u>dit <u>V</u>iew
                 Search Terminal
 File
                                 Help
ryan@ryan-linux:~/Desktop/data science$ bash enron naive bayes.sh Viagra
1500 spam examples
3672 ham examples
101 spam examples containing Viagra
0 ham examples containing Viagra
estimated P(spam) = .2900
estimated P(ham) = .7100
estimated P(Viagra|spam) = .0673
estimated P(Viagra|ham) = 0
P(spam|Viagra) = 1.0000
ryan@ryan-linux:~/Desktop/data science$
```

```
ryan@ryan-linux: ~/Desktop/data_science
2
                                                                                \uparrow = \Box X
      Edit View Search Terminal Help
 File
ryan@ryan-linux:~/Desktop/data science$ bash enron naive bayes.sh meeting
1500 spam examples
3672 ham examples
16 spam examples containing meeting
153 ham examples containing meeting
estimated P(spam) = .2900
estimated P(ham) = .7100
estimated P(meeting|spam) = .0106
estimated P(meeting|ham) = .0416
P(spam|meeting) = .0923
ryan@ryan-linux:~/Desktop/data science$
```

				ryan@rya	n-linux: ~	/Desktop/	data_scie	ence	_		↑ _ □ ×
<u>F</u> ile	<u>E</u> dit	<u>V</u> iew	<u>S</u> earch	<u>T</u> erminal	<u>H</u> elp						
1500 3672 194 s 50 ha estim estim estim	spam ham e pam e m exa ated ated ated	examp xample mples P(spar P(ham P(mone P(mone	les es es cont contai m) = .2) = .71 ey spam ey ham)		oney ey 3	ce\$ bash	enron	_naive_b	ayes.sh	money	
	P(spam money) = .7957 ryan@ryan-linux:~/Desktop/data science\$										
r y une	ryan	CINUX	. , besk	cop, dd cd	_Jeren						

```
2
                         ryan@ryan-linux: ~/Desktop/data science
                                                                                  ↑ _ □ X
      <u>E</u>dit <u>V</u>iew
                  Search
 File
                         <u>T</u>erminal
                                 Help
ryan@ryan-linux:~/Desktop/data science$ bash enron_naive_bayes.sh Enron
1500 spam examples
3672 ham examples
0 spam examples containing Enron
1478 ham examples containing Enron
estimated P(spam) = .2900
estimated P(ham) = .7100
estimated P(Enron|spam) = 0
estimated P(Enron|ham) = .4025
P(spam|Enron) = 0
ryan@ryan-linux:~/Desktop/data science$
```

- It is not difficult to count the number times a word appears in a collection of e-mail
- But imagine 100,000 different words in a trillion different e-mail messages!
- There are many others ways to detect UCE (spam)

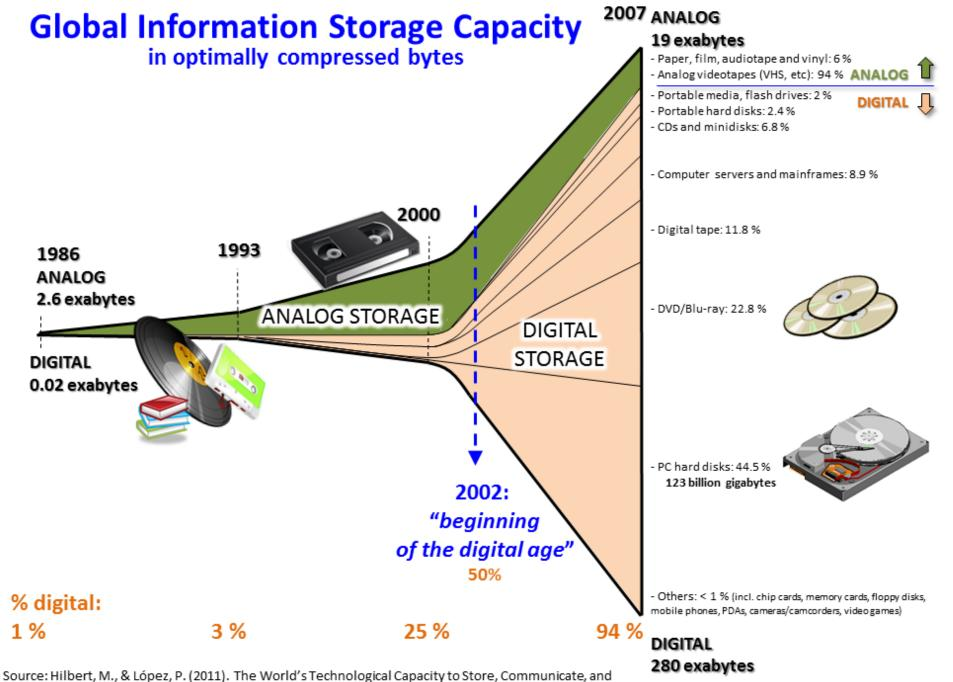
• In the age of Big Data, counting becomes a surprising challenge

0, 1, 2, 3, 4, 5, ...



• Estimates by the Radicati Group put the number of emails sent per day to be around 294 billion in 2010.

• According to a Radicati Group study from May 2009, there are about 1.9 billion e-mail users worldwide. That makes more than one in every five persons on the earth use e-mail. In June 2012, Google reported 425 million users worldwide.



Compute Information. Science, 332(6025), 60 –65. http://www.martinhilbert.net/WorldInfoCapacity.html

•	•••	••	•••	• • • • • • • • • • • •		а 1	128
256	512	1024	2048	4096	8192	16384	32768
65536	131K	262K	524K	1M	2M	4M	8 M
16M	33M	67M	134M	268M	536M	1G	2G
4G	8G	17G	34G	68G	137G	274G	549G
1T	2T	4T	8T	17T	35T	70 T	140T
281T	562T	4 380 046 511 166 1P	2P	17 512 116 044 416 4P	9P	18P	36P
341 474 975 799 898 72P 12 497 994 697 927 938	144P	288P	576P	4 503 504 627 370 486 115 1 152 521 504 605 846 576	2 1007 100 254 740 992	4 014 220 502 481 984 4 511 685 018 527 287 504	36 628 797 978 963 968 9 E

10³ kilo k Μ mega giga G 10¹² tera Т 10¹⁵ peta Ρ 10¹⁸ Е exa

10⁶

10⁹

"Things" versus "Events"

- The number of events (transactions, observations) that are and can be made about agents in any period of time grows and grows.
- The events from a pattern in the ocean of information. Individually they may be insignificant.
- If the events are recorded it may be possible to detect the signature of a important precursors to major happenings.
- The data can be used to predict the weather, predict terrorism, predict the stock market, predict the spread of flu, predict crime, the winner of the superbowl, and so on

- Big data has required new solutions
- Of course, one can always buy bigger and bigger hardware, but that is not especially interesting
- **Computational thinking** is about creating solutions (finding algorithms) requiring as little time and hardware as possible.
- In many cases ingenious algorithms have made such a large difference that new science, new technology, and new kinds of communication are possible.

Count Tracking

- The frequency of words in e-mail traffic
- The frequency of items bought by a retailer
- The frequency of shares traded on NSDAQ
- The frequency of logins by gmail users
- Many tasks of massive data distributions such as summarizing, mining, classification, anomaly detection, require count tracking

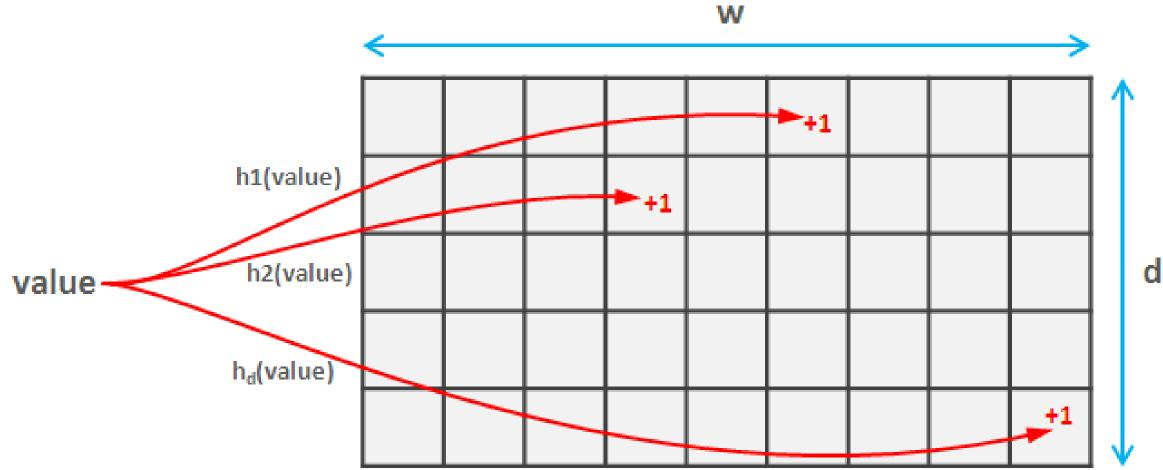
Existing Approaches

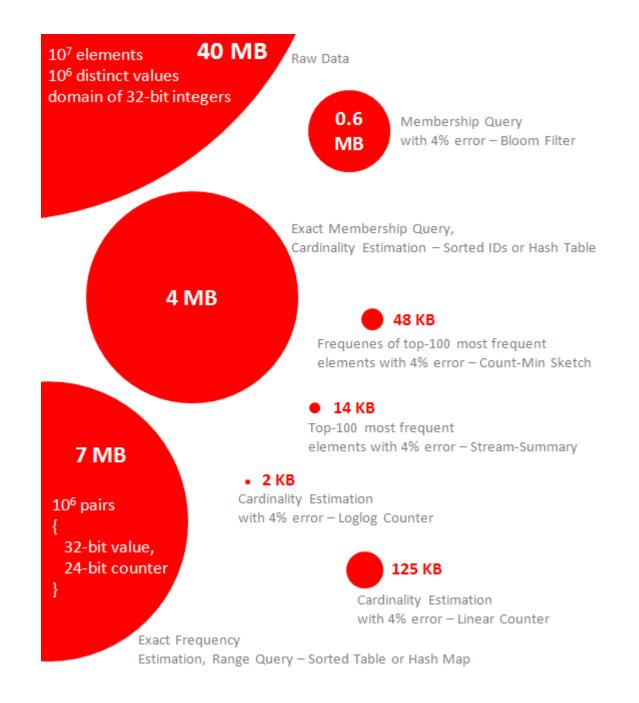
- Many sophisticated approaches are useful here: trees, hashing, etc
- Over the years these have proven quite successful
- In the era of Big Data these approaches are just too big and slow
- In the era of Big Data we can tolerate some lack of exactness
- Is possible to find a computational that is much smaller and faster, but for which there might some well-prescribe amount of error?

"Count-Min Sketch"

- One clever solution is called "count-min sketch" which was created in the last ten years
- It takes advantage of that fact that in most tasks it is reasonable to replace the exact answer with a high-quality approximation
- This beautiful algorithm can be explained fairly easy

Count Tracking





Additional Nice Properties

- The approach is highly suited for parallelization and distributed computation (very important these days)
- Row-wise on different threads of a multi-processor machine
- Separate domains of local values can be easily maintained on separate, local machines and large summaries can be easily computed

The End

Cormode, Graham; S. Muthukrishnan (2004). "An Improved Data Stream Summary: The Count-Min Sketch and its Applications". *J. Algorithms* **55**: 29–38.

The problem with Big Data

Consider a popular website which wants to keep track of statistics on the queries used to search the site. One could keep track of the full log of queries, and answer exactly the frequency of any search query at the site. However, the log can quickly become very large. This problem is an instance of the count tracking problem. Even known sophisticated solutions for fast querying such as a tree-structure or hash table to count up the multiple occurrences of the same query, can prove to be slow and wasteful of resources. Notice that in this scenario, we can tolerate a little imprecision. In general, we are interested only in the queries that are asked frequently. So it is acceptable if there is some fuzziness in the counts. Thus, we can tradeoff some precision in the answers for a more efficient and lightweight solution. This tradeoff is at the heart of sketches.

Cormode and Muthurishnon, 2011